

SPORTSMEN

Fifth Wheels, Travel Trailers and Introducing the NEW Classics and Toy Haulers

SPORISMEN

For more product details and in-depth information, visit us on the web at **www.kz-rv.com**



SPORTSMEN TRAVEL TRAILER

S290RBS



The 26" LCD TV is included in the LX package.

Expand your sleep space with the conversion dinette and the LX package air bed sofa.





The two-tone dinette

large windows and is

framed by high-end wide molding fascia.

The raise-up dinette

table is included in

the LX package.

slide-out features

Kitchen shown with the LX package, note the high-rise faucet that is standard.





If a "truly large" bathroom in an RV is on your wish list... then this is the model for you!

You'll need to see it to believe it. You'll even find two lavatories and extra storage in this spacious bath. You won't be cramped for space in the full size stand up shower stall.





SPORTSMEN TRAVEL TRAILER

- meretran

S221FL

A beautifully coordinated décor accents the comfort of the functional dinette. Dine by day, sleep by night and with additional convenient under-seat storage space as well.

It takes only a minute to convert the large dinette into additional sleeping space.





This kitchen has plenty of storage above and below, a high-rise faucet with dual deep bowl sink and a microwave that all come standard. Within easy reach is the optional double door refrigerator.



Extremely comfortable, beautiful and versatile all describe this sofa upholstered in an ultra-rich deep brown fabric with accenting inset panels.

At night, create even more sleep space with this sofa which takes only moments to fold out.



SPORTSMEN FIFTH WHEEL



Sportsmen[®] has earned it's great reputation for many good reasons. Function, details and great looks all combine in one affordable unit.

KZ... Better than ever!





The large u-shape dinette is a great space for meals, games or just good times with friends. This dinette offers plenty of seating and converts into extra sleep space.

A full length pantry cabinet is standard and features an appliance garage.



Deck out and equip this impressive entertainment center as you prefer. A great look, lots of storage and the AM/FM/CD player is standard.



The décor coordinated slide out sofa converts to a bed.

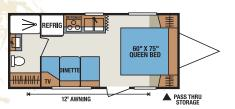
Great kitchen convenience at your fingertips.

Walk-thru bath with lots of storage. Mirrored full length closets on each side of the bed.





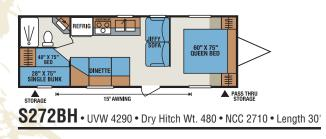
SPORTSMEN TRAVEL TRAILER FLOORPLANS



S202RB • UVW 3370 • Dry Hitch Wt. 410 • NCC 2630 • Length 22'5"











S235RK • UVW 5770 • Dry Hitch Wt. 840 • NCC 1230 • Length 25'3"



S202SRB • UVW 3870 • Dry Hitch Wt. 420 • NCC 3130 • Length 22'5"

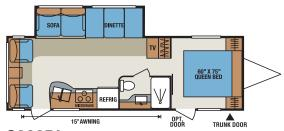




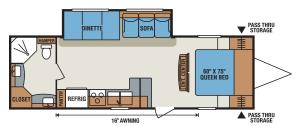


S280BH • UVW 5070 • Dry Hitch Wt. 540 • NCC 1930 • Length 29'1"





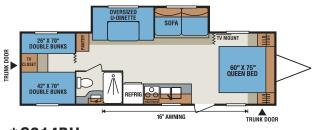
S280RL • UVW 5110 • Dry Hitch Wt. 530 • NCC 1890 • Length 29'7"



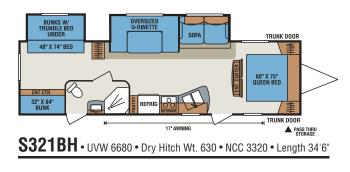
S290RBS • UVW 5180 • Dry Hitch Wt. 560 • NCC 1820 • Length 30'6"



S310FK • UVW 7300 • Dry Hitch Wt. 1250 • NCC 1500 • Length 33'9"



* S314BH • UVW 5450 • Dry Hitch Wt. 550 • NCC 1770 • Length 32'8"

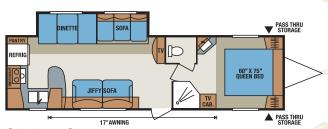




S290KB • UVW 6590 • Dry Hitch Wt. 740 • NCC 1010 • Length 33'10"

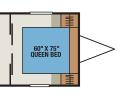


S290RE • UVW 5570 • Dry Hitch Wt. 560 • NCC 1430 • Length 32'6"










* Optional Divider Wall (314BH and 318BH)





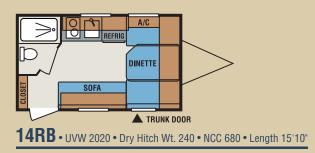




Sometimes simple pleasures are the best. Remember the times before the internet and cell phones? So do we. The Sportsmen Classic... back to basics.









14RK • UVW 1850 • Dry Hitch Wt. 200 • NCC 850 • Length 15'10"



10



There's ample overhead storage and room to relax on the 59" long sofa seat, standard in the 14RB.



Standard Features

- 4.6 Cu. Electric Refrigerator
- 2 Burner Electric Hot Plate
- Single Bowl Sink
- 54" Dinette Seats
- Overhead Cabinets

Regular Package

- TV Antenna
- Awning with Hardware

Full Package Option

- Gas Hot Plate in Lieu of Electric Hot Plate
- 3 Cu. Gas/Electric Refrigerator in Lieu of Electric Refrigerator

Additional Options

- 12,000 BTU Heater
- 5,000 BTU Air Conditioner
- Spare Tire
- 4 Stabilizer Jacks
- 2 Stabilizer Jacks
- Microwave

There's plenty of countertop space for meal preparation.



40" tub is standard on the 14RB.

- 10 Gallon Fresh Water Tank • Tinted Windows
- City Water Fill
- 12 V Water Pump
- 12 V Converter with Charger
- Spare Tire
- TV Antenna
- 6 Gallon Gas Water Heater • Single Gas Bottle
- Radio
- Toilet and Tank
- TV Antenna
- Awning and Hardware
- Shower and Toilet
- (Forced Option in 14RB)

- Spare Tire
- 2 Stabilizer Jacks
- Awning with Hardware
- · Shower and Toilet
- Single Gas Bottle (Forced Option in 14RB)
- 6 Gallon Gas Water Heater
- (Forced Option in 14RB)
- Front Window
- Surge Brakes

711

- Toilet

- - - 2 Stabilizer Jacks

• 13" Tires

• R-7 Insulation

• 1 Piece Aluminum Roof

- 3 Cu. Gas/Electric Refrigerator







SPORTSMEN TOY HAULERS

New for 2010... we have added **Toy Hauler** models to this ever-popular line. Whether you're into dirt bikes or ATVs, now you can take your big toys along to your favorite destinations.



100



17TH • UVW 3480 • Dry Hitch Wt. 630 • NCC 2520 • Length 19'5.5"

12



22TH • UVW 4130 • Dry Hitch Wt. 820 • NCC 2870 • Length 24'5.5"





The versatile side sofa can fold-up out of the way or folds-out for sleeping. Expand the sleep space "big-time" with the optional power lift bed, down for spacious sleep comfort, up and out of the way for a roomy cargo bay.



The kitchen space features a large sink and a high-rise faucet. The AM/FM/CD player is standard equipment.


Toy Hauler Features

- Four Stabilizer Jacks
- Spare Tire
- Screen Wall
- Diamond Plate Threshold
- Outside Grill
- 2nd Roll Over Jiffy on Door Side
- Queen Power Bed (22TH)
- Chair



Plenty of space for your toys. Recessed floor mounted D-rings provide for easy securing of your cargo.

Décor

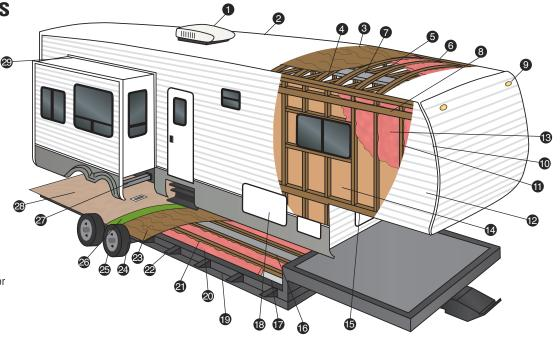


713

	TRAVEL TRAILERS											
Specifications	S202RB	S202SRB	S221FL	S242BH	S242SBH	S261RK	S272BH	S280BH	S280RL	S290RBS	S290KB	S290RE
UVW (Unloaded Vehicle Wt.)	3470	3870	3710	3960	4340	4970	4290	5070	5110	5180	6590	5570
Dry Hitch Weight	410	420	470	450	530	380	480	540	530	560	740	560
Dry Axle Weight	3060	3450	3240	3510	3810	4590	3810	4530	4580	4620	5850	5010
NCC (Net Carrier Capacity)	1530	1130	1290	2040	1660	2030	2710	1930	1890	1820	2210	2030
GVWR	5000	5000	5000	6000	6000	7000	7000	7000	7000	7000	8800	7600
Interior Height	78"	78"	78"	78"	78"	78"	78"	78"	78"	78"	78"	78"
Exterior Width	96"	96"	96"	96"	96"	96"	96"	96"	96"	96"	96"	96"
Exterior Length	22'5"	22'5"	23'11"	26'6"	26'6"	28'7"	30'	29'1"	29'7"	30'6"	33'10"	32'6"
Refrigerator (cu. feet)	5	5	5	5	5	5	5	5	5	5	5	5
Water Heater Cap. (gal. G/E w/DSI)	6	6	6	6	6	6	6	6	6	6	6	6
Fresh Water Cap. (gal.)	30	30	30	30	30	40	30	40	40	40	40	40
Waste Water Cap. (gal.)	32	32	32	32	32	32	32	32	32	32	32	32
Gray Water Cap. (gal.)	32	32	32	32	32	64	32	32	32	32	32	32
LP Gas Cap. (lbs.)	40	40	40	40	40	40	40	40	40	40	40	40
Furnace BTUs (1,000's)	16	16	20	20	20	25	20	25	25	25	25	25
Tire Size	14"	14"	14"	14"	14"	14"	14"	14"	14"	14"	15"	15"
Awning	12'	12'	12'	15'	14'	16'	15'	15'	15'	16'	17'	18'

Cut-Away Features

- 13,500 BTU A/C
- 2 TPO Vinyl Roof
- **3** 3/8" Decking
- 4 Vinyl Interior Ceiling Panel
- **5** 4 1/2" Wood Truss Rafters, 16" O.C.
- 6 R-7 Batten Insulation
- 7 Insulated Ductwork
- 8 1 1/2" x 5" Heavy Duty Laminated Wood Headers
- **9** Exterior Clearance and Brake Lights
- 1 2x2 Wood Frame Front and End Walls
- 1 2x2 Wood Studs, 16" O.C.
- 12 Metal Siding
- 13 R-7 Batten Insulation
- 14 Decorative Luan Wall Board
- **15** Single 8" Wood Stringer
- 16 Residential Style Ducted Heat Run in Floor
- Darco[®] Moisture Barrier
- B Large Capacity Exterior Storage with Radius Doors Front and Side for Easy Access
- 19 Heavy Duty I-beam Frame Construction
- 20 R-7 Batten Insulation
- 2x3 Wooden Floor Joists, 16" O.C.
- 22 Fully Welded Out Riggers 5/8" Tongue and Groove Plywood
- 24 Heavy Duty Leaf Spring Axles
- 25 Heavy Duty Steel Wheels
- 26 Residential Style Carpet Pad
- 27 Rack and Pinion Electric
- Slide with Manual Override 28 Residential Carpet
- or Linoleum
- 29 Triple Sealed Slide Outs



Three Distinctive Interior Selections (Fifth Wheels and Travel Trailers) **Chocolate Décor Crimson Décor** Pecan Décor









Décor

Cabinet Door Wall Panels Countertops

Flooring

Carpet

					FIFTH WHEELS				CLASS	SICS	TOY HAULERS	
S310FK	S310RKS	S314BH	S318BH	S321BH	S235RK	S245RL2	S256BH	S265RE	14RB	14RK	17TH	22TH
7300	6560	5450	5660	7010	5770	6680	6980	7100	2020	1850	3480	4130
1250	550	550	440	730	840	1160	1180	1410	240	200	630	820
6050	6010	4900	5220	6280	4930	5520	5800	5690	1780	1650	2850	3310
1500	2240	1770	1560	1790	2030	2120	1820	1900	680	850	2520	2870
8800	8800	7220	7220	8800	7800	8800	8800	9000	2700	2700	6000	7000
78"	78"	78"	78"	78"	90"	90"	90"	90"	73"	73"	78"	78"
96"	96"	96"	96"	96"	96"	96"	96"	96"	84"	84"	8'	8'
33'9"	33'9"	32'8"	31'11"	34'6"	25'3"	27'6"	30'	30'9"	15'10"	15'10"	19'5.5"	24'5.5"
5	5	5	5	5	5	5	5	5	4.6	4.6	5	5
6	6	6	6	6	6	6	6	6	6 Gas (OPT.)	6 Gas (OPT.)	6	6
40	40	30	30	40	40	40	40	40	10	10	40	40
32	32	32	32	32	50	50	50	50	9	5	32	32
32	32	32	32	32	96	64	57	57	15	15	32	32
40	40	30	30	40	40	40	40	40	10 (OPT.)	10 (OPT.)	40	40
30	30	30	30	30	25	25	25	25	16 (OPT.)	16 (OPT.)	16	16
15"	15"	15"	15"	15"	14"	15"	15"	15"	13"	13"	14"	14"
16'	16'	16'	16'	16'	15'	17'	15'	12'	10' (OPT.)	10' (OPT.)	12'	12'

Exterior Features





Assist Grab Handle (LX Package)

13,500 BTU A/C (Standard) 15,000 BTU A/C (Optional)



Tinted/Safety Windows (Standard)



Exterior Shower (LX Package)



Drip rails and spouts keep the water flowing away from the sidewalls.

Sportsmen Standard Features (Fifth Wheels, Travel Trailers and Toy Haulers)

- Awning
- · Microwave with Turn Table
- AM/FM/CD Plaver
- TV Antenna & Booster
- Six Gallon Gas Water Heater
- Bedspread
- Monitor Panel
- Power Vent in Bath
- 13.500 BTU A/C
- LX Package (N/A on Toy Haulers)
- Upgraded Striping
- AM/FM/CD/DVD Stereo with Speakers in Ceiling
- Oven
- · Exterior Shower

EZ Kamp

Package

Power Awning

Power Tongue Jack

· Aluminum Wheels

Outside Grill

(N/A on Toy Haulers)

• Two Pair Power Stabilizer Jacks

- Mini Blinds
- Hard Valances
- · Gas/Electric DSI Water Heater
- · Raised Panel Cabinet Doors in Kitchen
- 30# Gas Bottles

Straight Axles

Acrylic Sink

• Tinted Safety Windows

Solid Wood Framed Mortise

and Tenon Cabinet Doors

• 5 Cu. Refrigerator

• 20 lb. Gas Bottles

Monitor Panel

· Wall Mount Systems

- · Porch Light ODS
- · 6 Cu. Refrigerator
- · Pillow Bolsters
- · Sink Cover
- Four Stabilizer Jacks

- · Overhead Cabinets IPO Shelf
- in Bedroom

• Fire Extinguisher

Smoke Detector

· Radius Trunk Door

• Tandem Axle with Four

Wheel Electric Brakes

LP Detector

• R7 Insulation

· Patio Door Light

- Room Slide
- · Easy Lube Axles
- Skylight Over Tub
- · Windows at End of Slide in Living Room
- **LX Options**
- Heat Pads
- · Air Bed Sofa
- Ladder
- · Comfort Fan
- · Recliner One or Two
- · Table and Chairs with Leaf
- · Black Tank Flush
- · Satellite Preparation

• Headboard

Awning Drip Rail

and Drip Spouts

and Exhaust Fan

• 30 Amp Service

• Large Overhead Cabinets

· Built-in Medicine Cabinet

with Mirror in Bathroom

· Range Hood with 12V Light

• Queen Bed (When Applicable)

- Drawers Under Dinette
- Wastebasket
- Assist Grab Handle
- Winter Bypass Kit
- HI/LO Dining Table
- · Black Refrigerator Insert
- · Gas Struts on Bed Base

Options

- 6 Cu.Refrigerator (Std. in LX Pkg.)
- Oven (Std. in LX Pkg.)
- Mini Blinds (Std. in LX Pkg.)
- Gas/Electric DSI Water Heater
- (Std. in LX Pkg.)
- Four Stabilizer Jacks (Std. in LX Pkg.)
- Outside Grill

• Upgraded Sofa

• Demand Water Pump

Three Burner Cook Top

Battery Charger

· Roof Vent in Bath

Hose Storage

• 12V Convertor with Built-in

Extra Thick .024 Mesa Metal

One Piece Seamless Boof

· Rear Bumper with Sewer

- LCD TV
- Outside Speakers
- · Bifold Doors in Bedroom
- Posturest Mattress
- · Slider Doors on Island Entertainment Centers
- Outside Shower
- (Std. in LX Pkg.)
- Bottle Cover
- Spare Tire/Carrier/Cover
- Power Awning
 - Divider Wall at Bedroom (314BH and 318BH)
- 15.000 A/C

- Overhead Cabinets in Living



2X2 WARRANTY – The KZ Recreational Vehicles 2x2 Warranty is a manufacturer's warranty. Each KZ product is warrantied to the original purchaser for twenty-four (24) months from the original date of purchase. Coverage includes appliances, components, construction and FULL structure. The appliances and other amenities are warranted by the individual manufacturers of those components, not KZ. Our warranty is also transferable within the first two (2) years for a small processing fee. For a copy of the warranty with full terms and conditions, ask your local KZ Dealer or visit our web site at http://www.kz-rv.com.

* 2X2 warranty is not applicable on Sportsmen Classic, see your local dealer for details.

VEHICLE LOADING – Every effort has been made to provide the greatest number of options for the recreation vehicle owner. Each owner is responsible to select loads allowing the recreational vehicle to remain within the manufacturer's specified chassis weight limits. Do not overload the recreational vehicle.

UNLOADED VEHICLE WEIGHT (UVW) – The typical weight of this trailer as built at the factory. The UVW does not include cargo, LP gas, fresh water, options or dealer-installed accessories.

GROSS VEHICLE WEIGHT RATING (GVWR) – The maximum permissible weight of the trailer, including the UVW plus passengers, all cargo, personal items, fluids, options and dealer-installed accessories. The GVWR is equal to or greater than the sum of the UVW and the NCC.

NET CARRYING CAPACITY (NCC) – The maximum weight of all passengers, personal items, fresh water, food, tools, LP gas, other cargo and dealer-installed accessories** that can be carried by the trailer. NCC is equal to or less than GVWR minus UVW.

** The addition of options will decrease the NCC.

It is important for your safety and enjoyment that your tow vehicle be adequately sized and equipped to tow and handle the GVWR of the RV you select. Review weights and rating of your tow vehicle and consult a competent advisor for questions or advice. Whether you are new to RVing or a seasoned veteran, get a feel for the performance of your tow vehicle and the RV together before heading out on the roadways. When you tow an RV, you must drive differently than you do when driving a single vehicle. Practice hooking up, driving, backing up and braking in a safe environment or seek out professional instruction.

See specification chart. KZ affixes a weight label to each new RV which lists weight information for that vehicle.

NOTE: This information is intended as a guide only. Weights of individual vehicles are approximate. Consult your Owner's Manual for complete loading, weighing and towing instructions. All weights may vary.



Dealer:



SPOKISMEN /

0985 N 900 W • Shipshewana, IN 46565 E-Mail kz@kz-rv.com • www.kz-rv.com

Due to continual research and advances, manufacturer reserves the right to change specifications, design, price and equipment without notice, and assumes no responsibility for any error in this literature. Some items shown are not included as standard or optional equipment.

9/1/09 50M

RVAA